

REFERRALS TO PUBLIC OUTPATIENT SURGICAL CLINICS

June 2017



Date issued: 6 October 2017

© Department of Health, Western Australia

This work is copyright. Apart from any use as permitted under the *Copyright Act 1968*, no part may be reproduced without prior written permission from the Department of Health, Western Australia.

Requests and enquiries concerning reproduction and rights should be directed to -

Performance Reporting Branch Purchasing & System Performance Division Department of Health, Western Australia PO Box 8172 Perth Business Centre Western Australia 6849

The Department's publications on outpatient activity are online—at: <u>http://ww2.health.wa.gov.au/Reports-and-publications/Referrals-to-public-outpatient-surgical-clinics-reporting</u>

ISSN 1836-9677 (print)

Suggested citation

Department of Health, Western Australia. *Referrals to Public Outpatient Surgical Clinics: June 2017* Perth: Performance Reporting Branch, Purchasing & System Performance Division Department of Health, 2017.

Report produced by

Performance Reporting Branch, Purchasing & System Performance Division, Department of Health.

Table of Contents

Overview	i
Abbreviations	ii
Glossary	iii
1. Introduction	1
1.1 What's in this report?	1
1.2 Referrals to public outpatient surgical clinics	1
2. Referrals waiting to be seen	2
2.1 Number of referrals yet to have a first attended appointment	2
2.2 Waiting time for referrals yet to have a first attended appointment	3
3. Referrals that have been seen	5
3.1 Number of referrals that have a had a first attended appointment	5
3.2 Waiting time for referrals that have had a first attended appointment	6
3.3 Outpatient appointment outcomes	7
4. Data Quality Statement	8

Overview

Referrals waiting to be seen for a first appointment

As at the end of June 2017, there were 73,966 referrals waiting to be seen at surgical outpatient clinics for a first appointment.

As at the end of June 2017, the median waiting time for referrals waiting to be seen for a first appointment was 7.92 months. This is an increase of 1.05 months (or 15.3%) compared to the end of June 2016 (6.87 months).

Referrals that have had a first attended appointment

For the month of June 2017, there were 9,820 referrals that have had a first surgical outpatient attended appointment at metropolitan tertiary hospitals. This is an increase of 157 (or 1.6%) compared to the month of June 2016 (9,663).

For the month of June 2017, the median waiting time for patients who have had their first attended appointment was 0.69 months. This is a decrease of 0.03 months (or 4.5%) compared to the month of June 2016 (0.72 months)¹.

Since the beginning of 2012, the proportion of attended appointments recorded as being placed on an elective surgery waiting list was approximately 6.9%.

¹ Median waiting times of referrals for patients waiting to be seen and those that are yet to be seen are not directly comparable. Referrals deemed to be urgent will be seen prior to those deemed semi-urgent or non-urgent. Therefore, the wait times reported for patients that have been seen during the month are expected to be lower compared to those yet to be seen for a first appointment.

Abbreviations

FH	Fremantle Hospital
FSH	Fiona Stanley Hospital
GP	General Practitioner
KEMH	King Edward Memorial Hospital
MATES	Measurement of Access Time to Elective Surgery
NA	Not Available
NAPAAWL DC	Non-Admitted Patient Activity and Wait List Data Collection
PMH	Princess Margaret Hospital
RPH	Royal Perth Hospital
SCGH	Sir Charles Gairdner Hospital
TOPAS	The Open Patient Administration System
WA	Western Australia
webPAS	Web-based Patient Administration System
YTD	Year to Date

Glossary

Attended Appointment

An event where a patient is recorded as having attended an appointment for examination, consultation, treatment or other service each time that a service was provided. This may include appointments at outreach clinic services, services delivered in a multidisciplinary mode and services delivered in group sessions.

First Appointment

An arrangement for a patient to meet a hospital clinician for the first time on a particular date and time.

Follow-up Appointment

An arrangement for a patient to meet a hospital clinician subsequent to the first appointment.

Median Waiting Time

This refers to 50% of the outpatient waiting times found at or below this value.

Non-Admitted Patient

A patient who receives care from a health service but who do not undergo a formal admission process.

Outpatient Clinic

A setting where a health service delivers specialist services to non-admitted patients.

Outpatient Referral

A written request containing a minimum set of patient information that is submitted to a relevant Health Service Provider or Contracted Health Entity for specialist outpatient services.

Surgical Clinic

A clinic in which services are provided by a surgeon or other medical specialist for non-admitted patients requiring specialist surgical assessment and care.

1. Introduction

1.1 What's in this report?

This report provides details of the waiting time for referrals to public outpatient surgical clinics at metropolitan tertiary hospitals.

The referrals within this report relate to patients seen or waiting to be seen in surgical outpatient clinics within public metropolitan tertiary hospitals. These include Royal Perth Hospital, Fiona Stanley Hospital, Sir Charles Gairdner Hospital, Fremantle Hospital (prior to June 2015), Princess Margaret Hospital and King Edward Memorial Hospital.

Patients with referrals for a surgical assessment usually attend an outpatient department at a hospital closest to where they reside. Following the outpatient surgical assessment, patients may be placed on the elective surgery waiting list (if appropriate).

Please note that this report counts referrals rather than patients because one patient may have more than one referral.

1.2 Referrals to public outpatient surgical clinics

WA Health aims to provide specialist outpatient services in an efficient, coordinated and standardised approach. Outpatient appointments are made for referrals received from:

- General Practitioners (GPs) and other external referrers;
- Medical Practitioners within the hospital (e.g. Emergency Department and inpatient units);
- Medical Practitioners within the hospital 'referring to self' for patients that require long term follow-up or continued management i.e. more than one year (Ongoing Management);
- Medical Practitioners in other public or private hospitals and
- Other health care professionals (e.g. optometrist to ophthalmologist).

To ensure patients receive the most appropriate care within a clinically appropriate timeframe, specialist practitioners triage referrals and assign a priority for care based on the urgency of the patient's condition, however urgency categories are not contained in this report.

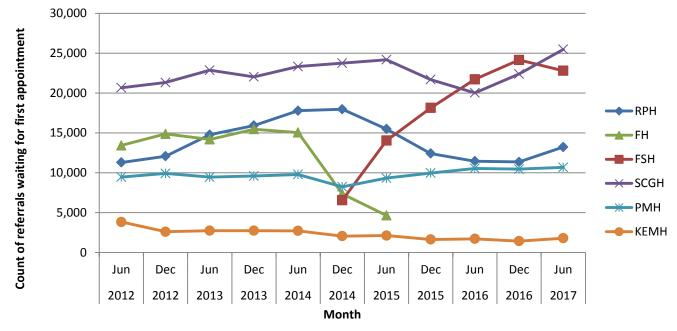
2. Referrals waiting to be seen

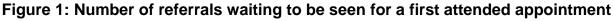
2.1 Number of referrals yet to have a first attended appointment

The total number of referrals waiting to be seen for a first surgical outpatient attended appointment at metropolitan tertiary hospitals has steadily grown over recent years.

In June 2017, the number of referrals yet to be seen for a first surgical outpatient appointment at metropolitan tertiary hospitals was 73,966. This is an increase of 8,530 or 13.0% compared to June 2016 (65,436).

Figure 1 and Table 1 display the number of referrals to public outpatient surgical clinics at metropolitan tertiary hospitals that are yet to have a first attended appointment. This is the number of referrals yet to be seen as at the end of the reporting month.





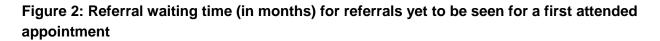
		Adult 1	Fertiary Hos	pitals				Total
End of month	Royal Perth Hospital	Fremantle Hospital	Fiona Stanley Hospital	Transfers to Fiona Stanley Hospital from other Tertiary Hospitals	Sir Charles Gairdner Hospital	Princess Margaret Hospital	King Edward Memorial Hospital	
June 2012	11,282	13,430	-	102	20,661	9,456	3,825	58,756
December 2012	12,069	14,867	-	158	21,317	9,913	2,600	60,924
June 2013	14,769	14,179	-	299	22,860	9,454	2,729	64,290
December 2013	15,927	15,461	-	803	22,034	9,587	2,730	66,542
June 2014	17,783	15,040	-	2,268	23,328	9,784	2,710	70,913
December 2014	17,963	7,354	6,560	-	23,751	8,238	2,050	65,916
June 2015	15,485	4,636	14,033	-	24,179	9,328	2,119	69,780
December 2015	12,413	-	18,135	-	21,688	9,958	1,629	63,823
June 2016	11,446	-	21,719	-	20,019	10,545	1,707	65,436
December 2016	11,355	-	24,144	-	22,383	10,452	1,426	69,760
June 2017	13,228	-	22,795	-	25,482	10,670	1,791	73,966

Table 1: Number of referrals waiting to be seen for a first attended appointment

2.2 Waiting time for referrals yet to have a first attended appointment

At the end of June 2017, the median waiting time for referrals yet to have a first attended appointment at metropolitan tertiary hospitals was 7.92 months. This is an increase of 1.05 months or 15.3% compared to the end of June 2016 (6.87 months).

Figure 2 and Table 2 display the median waiting time (in months) for referrals that are yet to have a first attended appointment. This is the median waiting time from the point the referral was received by the hospital to the end of the reporting month.



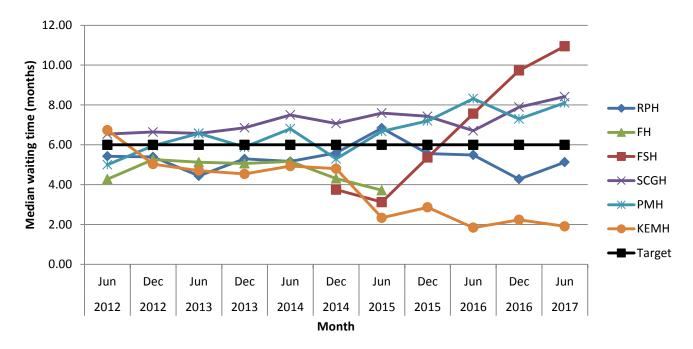


Table 2: Referral waiting time (in months) for referrals yet to be seen for a first attended appointment

		Adult 1						
End of month	Royal Perth Hospital	Fremantle Hospital	Fiona Stanley Hospital	Transfers to Fiona Stanley Hospital from other Tertiary Hospitals	Sir Charles Gairdner Hospital	Princess Margaret Hospital	King Edward Memorial Hospital	Total
June 2012	5.42	4.27	-	6.54	6.54	5.00	6.74	5.39
December 2012	5.39	5.26	-	8.45	6.64	5.95	5.03	5.92
June 2013	4.44	5.13	-	6.84	6.58	6.58	4.70	5.49
December 2013	5.29	5.06	-	3.91	6.85	5.88	4.54	5.75
June 2014	5.16	5.16	-	3.81	7.50	6.81	4.93	5.95
December 2014	5.59	4.31	3.75	-	7.07	5.29	4.80	5.56
June 2015	6.84	3.72	3.12	-	7.59	6.67	2.33	5.49
December 2015	5.56	-	5.36	-	7.43	7.20	2.86	6.21
June 2016	5.49	-	7.56	-	6.71	8.32	1.84	6.87
December 2016	4.27	-	9.73	-	7.89	7.30	2.24	7.53
June 2017	5.13	-	10.95	-	8.42	8.10	1.91	7.92

3. Referrals that have been seen

3.1 Number of referrals that have a had a first attended appointment

For the month of June 2017, the number of referrals that had a first surgical outpatient attended appointment at metropolitan tertiary hospitals was 9,820. This is an increase of 157 or 1.6% compared to June 2016 (9,663) and 1220 or 14.2% compared to June 2012 (8,600). This is a compound annual growth rate of 2.2% since June 2012, with fluctuations characterised by high number in June that are generally followed by lower numbers in December.

Figure 3 and Table 3 display the number of referrals to public outpatient surgical clinics at metropolitan tertiary hospitals that had a first attended appointment. This is the number of referrals that were seen during the reporting month.

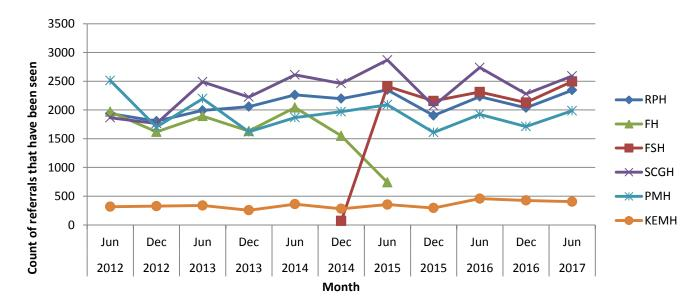


Figure 3: Number of referrals that have had a first attended appointment

Table 3: Number of referrals that have had a first attended appointment

		Adult Tertia	ry Hospitals		Kin a		
Month of appointment	appointment Perth Hospital Stanley Gairc	Sir Charles Gairdner Hospital	Princess Margaret Hospital	King Edward Memorial Hospital	Total		
June 2012	1,937	1,969	-	1,865	2,512	317	8,600
December 2012	1,805	1,619	-	1,765	1,702	327	7,218
June 2013	1,991	1,893	-	2,489	2,196	338	8,907
December 2013	2,057	1,633	-	2,224	1,619	255	7,788
June 2014	2,261	2,042	-	2,610	1,867	361	9,141
December 2014	2,196	1,549	71	2,461	1,969	280	8,526
June 2015	2,349	740	2,410	2,868	2,090	354	10,811
December 2015	1,903	-	2,156	2,071	1,609	294	8,033
June 2016	2,232	-	2,312	2,738	1,924	457	9,663
December 2016	2,038	-	2,128	2,280	1,712	426	8,584
June 2017	2,344	-	2,495	2,590	1,986	405	9,820

3.2 Waiting time for referrals that have had a first attended appointment

For the month of June 2017, the median waiting time for referrals that have had a first surgical outpatient attended appointment at metropolitan tertiary hospitals was 0.69 months. This is a decrease of 0.03 months or 4.5% compared to June 2016 (0.72 months).

Figure 4 and Table 4 display the median waiting time (in months) for outpatient surgical clinic referrals at metropolitan tertiary hospitals that have attended a first appointment during the reported month. This is the median waiting time from the point of referral (e.g. GP) to being seen at a first appointment at a public outpatient surgical clinic.

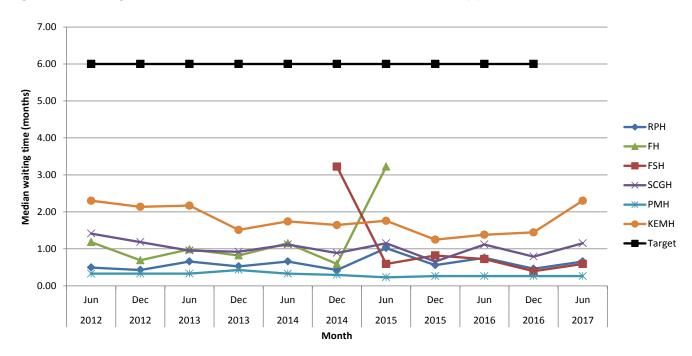


Figure 4: Waiting time for referrals that have had a first attended appointment

Table 4: Waiting time for referrals that have had a first attended appointment

		Adult Tertia	ry Hospitals				
Month of appointment	Royal Perth Hospital	Fremantle Hospital	Fiona Stanley Hospital	Sir Charles Gairdner Hospital	Princess Margaret Hospital	King Edward Memorial Hospital	Total
June 2012	0.49	1.18	-	1.41	0.33	2.30	0.85
December 2012	0.43	0.69	-	1.18	0.33	2.14	0.66
June 2013	0.66	0.99	-	0.95	0.33	2.17	0.79
December 2013	0.53	0.82	-	0.92	0.43	1.51	0.66
June 2014	0.66	1.15	-	1.12	0.33	1.74	0.89
December 2014	0.43	0.59	3.22	0.89	0.30	1.64	0.56
June 2015	1.02	3.22	0.59	1.15	0.23	1.76	0.89
December 2015	0.56	-	0.82	0.66	0.26	1.25	0.49
June 2016	0.76	-	0.72	1.12	0.26	1.38	0.72
December 2016	0.46	-	0.39	0.79	0.26	1.45	0.49
June 2017	0.66	-	0.59	1.15	0.26	2.30	0.69

3.3 Outpatient appointment outcomes

Patients often require a number of appointments before a decision for surgical intervention is made and placement on the elective surgery waitlist occurs. This results in a low percentage of appointment outcomes with placement on the elective surgery waitlist.

A percentage of appointments with unknown outcomes still remain, although the figure is reducing over time, from 8.2% in 2012 to 2.8% in June 2017 year to date.

Table 5 below outlines the outpatient appointment outcomes at metropolitan tertiary hospitals that either resulted in a recording of placement on the elective surgery waiting list and volumes with an unknown outcome.

Referral Year (calendar year)	Total number of appointments (first time and follow-up)	Total number of appointments resulting in a placement on the elective surgery waiting list	% of appointments placed on the elective surgery waiting list	Total number of appointments with unknown outcome	% of appointments with unknown outcome
2012	312,127	19,446	6.2%	25,625	8.2%
2013	327,777	18,853	5.8%	26,487	8.1%
2014	342,128	20,993	6.1%	18,699	5.5%
2015	360,155	27,273	7.6%	13,569	3.8%
2016	366,236	29,181	8.0%	10,867	3.0%
2017 YTD	184,385	14,754	8.0%	5,215	2.8%

Table 5: Appointment Outcomes

4. Data Quality Statement

Please consider the following information when reading this report:

- The Non Admitted Patient Activity and Waiting List (NAPAAWL) Data Collection is a collection that has a continuous program of data quality assurance and validation process improvement. Data reported continues to be validated by sites, thus caution is advised when using and interpreting the data.
- Variation in data published in previous reports is likely to occur as the outpatient databases are continuously updated. Variations may occur for a number of reasons, such as updates to procedure codes, lags in data processing or other types of errors detected after publication. There is an ongoing revision of the data; therefore the most recent edition of a report should always be consulted, as data is not revised in previously published editions.
- All urgency types (i.e. Urgent, Semi-Urgent, Non-Urgent) are reported in combined figures.
- All outpatients are notionally considered ready for care or assessment on the basis that a referral has been initiated.
- Non-admitted data is collected based on clinic information and not clinician, specialty or patient diagnosis.
- The data reported is limited to referrals that are considered surgical. The methodology for identifying patients awaiting appointments that precede their addition to surgical waiting lists continues to be reviewed and improved. It is important to note that not all patients that are referred to surgical outpatient clinics will be placed on the Elective Surgery Waitlist.
- Note there is no data for Fremantle Hospital from July 2015 onwards as this site has been designated as a metropolitan Specialist hospital after Fiona Stanley Hospital became fully operational. Therefore care needs to be taken when comparing data from pre-July 2015 and onwards.
- Referrals are determined based on the data received from sites. Varying work practices
 may affect the accuracy of reported figures. This may particularly apply to data for
 patients recorded as still waiting for their appointment when these patients have had an
 appointment but the record has not been updated in a timely manner, and as such days
 waiting have continued to accrue.
- For the appointment outcome information in section 3.3, figures are subject to change as collection systems and work processes continue to be refined, therefore caution is advised with interpretation of the data.
- Work is underway to develop a national measure of surgical access time from GP referral to surgical care (Australian Minister's Advisory Council and the Australian Institute of Health and Welfare). As such, Health Service Providers are working with Health Support Services to address clinical application requirements for reporting.

This document can be made available in alternative formats on request for a person with disability.

Produced by Purchasing and System Performance Division © Department of Health 2017

Copyright to this material is vested in the State of Western Australia unless otherwise indicated. Apart from any fair dealing for the purposes of private study, research, criticism or review, as permitted under the provisions of the *Copyright Act 1968*, no part may be reproduced or re-used for any purposes whatsoever without written permission of the State of Western Australia.